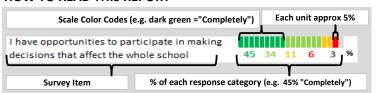
MY VOICE, MY SCHOOL Parent/Guardian Survey 2014 Report

HOW TO READ THIS REPORT



MEASURE SCORES

- Scores are calculated by aggregating the response items in that measure, giving more weight to those reponse items that are harder to agree with.
- · Because schools are compared to other schools in the district, performance may be labeled "weak" despite having a majority of positive responses to individual items.

SCORE SCALE 80-100 VERY STRONG STRONG NEUTRAL WFAK

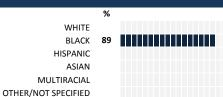
0-19 VERY WEAK

RESPONSE RATE

My School's Response Rate 51%

- Results not reported for schools with a response rate less than 30%.
- Results not reported for subgroups of less than 10; however, subgroup responses are included in school's aggregate ("All") results.
- · Response rate estimated by dividing the school's April 2014 enrollment by total number of children parents report having at the school.

SURVEYED PARENT RACE



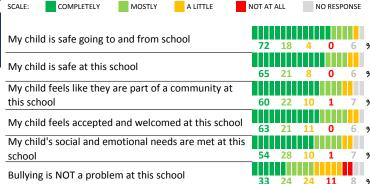
SCHOOL RECOMMENDATION

My School's Average Score

8.2

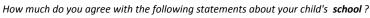
SCHOOL SAFETY

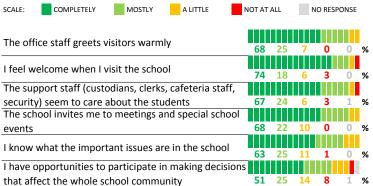
How much do you agree with the following statements about your child's school?



SCHOOL COMMUNITY

My School's Score	57	NEUTRAL
-------------------	----	---------







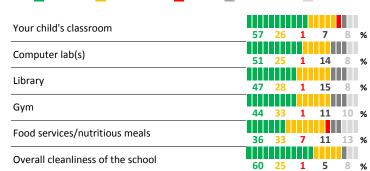
EXCELLENT

SCALE:

My School's Score	65	STRONG
-------------------	----	--------

How would you rate the quality of the following facilities at your school? POOR

SATISFACTORY



PARENT-TEACHER PARTNERSHIP

My School's Score	52	NEUTRAL
-------------------	----	---------

•				
How much do you agree with the following statements about your child's				
teacher?				
SCALE: COMPLETELY MOSTLY A LITTLE	NOT AT ALL	NO RESPONS	EΕ	
The teacher(s) respects me				
The teacher(s) respects me	81 15	4 0 0	%	
The teacher(s) does his or her best to help my child				
learn	82 13	3 0 3	%	
The teacher(s) always has my child's best interest in				
mind	79 17	3 1 0	%	
I am comfortable sharing my concerns with this				
teacher(s)	78 18	1 1 1	%	
My shild can loarn a lot from this toachor(s)				
My child can learn a lot from this teacher(s)	74 21	4 1 0	%	
My child will be more successful as an adult because			9	
of this teacher(s)	63 28	8 1 0	%	
The teacher(s) let me know what they are working				
on in class	69 17	8 4 1	%	
The teacher(s) contacts me personally to discuss my				
child (strengths, weaknesses)	65 22	8 3 1	%	
The teacher(s) provides suggestions for how to				

ADDITIONAL ITEMS

609812

How much do you agree with the following statements?

SCALE: COMPLETELY MOSTLY A LITTLE	NOT AT ALL	NO RESPONSE
I'm happy with my child's summer learning		
opportunities.	58 24 <u>1</u>	0 1 7 %
I feel like grading practices in this school are fair		
	54 35	0 6 %
The children at this school respect the school staff		
	51 28 1	4 3 4 %

Network - OS4

Office of Accountability

School ID -

November 2014

DON'T KNOW/DNA NO RESPONSE



support my child in school